SOT23 MICROPOWER 1.22V VOLTAGE REFERENCE

DESCRIPTION

The ZXRE125 is a bandgap circuit designed to achieve a precision micropower voltage reference of 1.22 volts. The device is available in the small outline SOT23 surface mount package which is ideal for applications where space saving is important.

SOT23 tolerance is available to 0.5% for precision applications. Excellent performance is maintained over the 30 μ A to 5mA operating current range with a

FEATURES

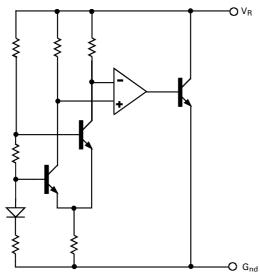
- High performance replacement for ZRA124 and ZRA125 references
- Small outline SOT23
- SO8 and E-Line alternatives available
- 30μA knee current
- 20ppm/°C typical temperature coefficient
- · Unconditionally stable
- 0.5%, 1%, 2% and 3% tolerance
- Contact Zetex marketing for availability of tighter tolerance devices

typical temperature coefficient of only 20ppm/°C. The device has been designed to be highly tolerant of capacitive loads so maintaining excellent stability.

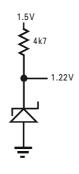
This device offers a SOT23 pin for pin compatible replacement of the ZRA124 and ZRA125 series of voltage references. SO8 and E-Line (TO92 style) packages can also be made available.

- Battery powered equipment
- Precision power supplies
- Portable instrumentation
- · Portable communications devices
- Notebook and palmtop computers
- Data acquisition systems
- A/D and D/A converters
- Test equipment

SCHEMATIC DIAGRAM



APPLICATIONS CIRCUIT



Low quiescent reference from a 1.5V battery source.

APPLICATIONS

ISSUE 4 - JANUARY 2002



ZXRE125

ABSOLUTE MAXIMUM RATINGS

Reverse Current 30mA Power Dissipation (T_{amb}=25°C)

 Forward Current
 10mA
 SOT23
 330mW

 Operating temperature.
 -40 to 85°C
 SO8
 625mW

 Storage temperature.
 -55 to 125°C
 E-Line
 500mW

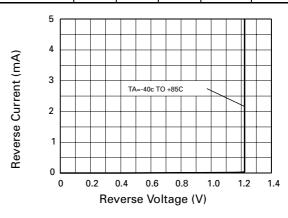
ELECTRICAL CHARACTERISTICS TEST CONDITIONS (Unless otherwise stated) Tamb=25°C

SYMBOL	PARAMETER	CONDITIONS	LIMITS			TOL. %	UNITS
			MIN	TYP	MAX		
V _R	Reverse Breakdown Voltage	Ι _R =100μΑ	1.214 1.208 1.196 1.183	1.22 1.22 1.22 1.22	1.226 1.232 1.244 1.257	0.5 ‡ 1 2 3	V
I _{MIN}	Minimum Knee Current				30		μΑ
I _R	Recommended Operating Current Range		0.03		5		mA
T _C †	Average Reverse Breakdown Voltage Temperature Coefficient	I _{R(min)} to I _{R(max)}		20	90		ppm/°C
$\frac{\Delta V_R}{\Delta I_R}$	Reverse Breakdown Voltage change with Current	I _R =30μA to 1mA I _R =1mA to 5mA			1 10		mV mV
Z _R	Reverse Dynamic Impedance	I _R =1mA f =100Hz I _{AC} =0.1 I _R		0.2	0.6		Ω
E _N	Wideband Noise Voltage	I _R =8μA to 100μA f=10Hz to 10kHz		60			μV(rms)

†
$$T_C = \frac{(V_{R\,(max)} - V_{R\,(\,\,min\,)}) \ x \ 1000000}{V_{R} \ x \ (T_{(max)} - T_{(min)})}$$

Note: V_{R(max)} - V_{R(min)} is the maximum deviation in reference voltage measured over the full operating temperature range.

‡ Note: 0.5% SOT23 only.



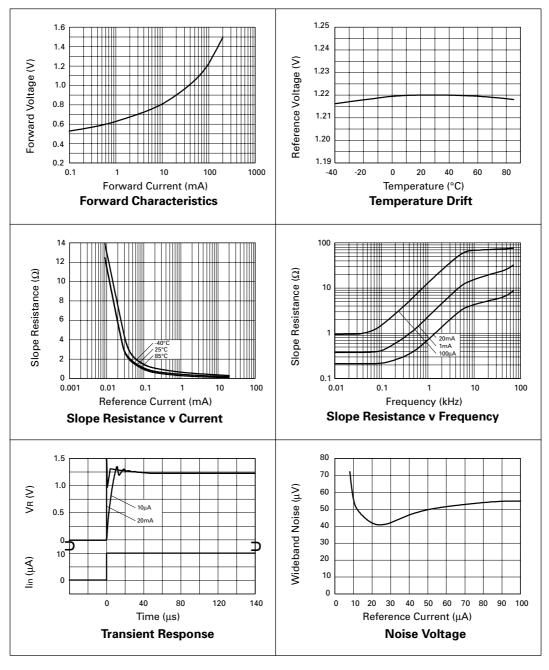
Reverse Characteristics

ISSUE 4 - JANUARY 2002



ZXRE125

TYPICAL CHARACTERISTICS



ISSUE 4 - JANUARY 2002



ZXRE125

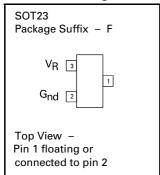
Ordering Information

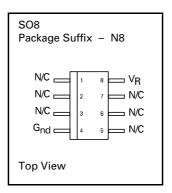
Device	TOL%	Package	Partmarking	
ZXRE125CF	0.5	SOT23	12J	
ZXRE125DF	1	SOT23	12H	
ZXRE125EF	2	SOT23	12G	
ZXRE125FF	3	SOT23	12F	
ZXRE125DN8	1	S08	ZXRE125D	
ZXRE125EN8	2	SO8	ZXRE125E	
ZXRE125FN8	3	S08	ZXRE125F	
ZXRE125DR	1	E-Line	ZXRE125D	
ZXRE125ER	2	E-Line	ZXRE125E	
ZXRE125FR	3	E-Line	ZXRE125F	

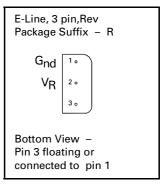
NOTE:

For tape and reel options add suffix TA to the part number eg ZXRE125DFTA

Connection Diagrams









Zetex plc.
Fields New Road, Chadderton, Oldham, OL9-8NP, United Kingdom.
Telephone: (44)161 622 4422 (Sales), (44)161 622 4444 (General Enquiries)
Fax: (44)161 622 4420

Zetex GmbH Streiffeldstraße 19 D-81673 München Germany Telefon: (49) 89 45 49 49 0 Fax: (49) 89 45 49 49 49 Zetex Inc. 47 Mall Drive, Unit 4 Commack NY 11725 USA Telephone: (631) 543-7100 Fax: (631) 864-7630 Zetex (Asia) Ltd. 3701-04 Metroplaza, Tower 1 Hing Fong Road, Kwai Fong, Hong Kong Telephone:(852) 26100 611 Fax: (852) 24250 494 These are supported by agents and distributors in major countries world-wide ©Zetex plc 2001

http://www.zetex.com

This publication is issued to provide outline information only which (unless agreed by the Company in writing) may not be used, applied or reproduced for any purpose or form part of any order or contract or be regarded as a representation relating to the products or services concerned. The Company reserves the right to alter without notice the specification, design, price or conditions of supply of any product or service.